

DEPARTMENT OF PUBLIC WORKS

DIPATTAMENTON CHE' CHO PUBLEKO

CITIZEN CENTRIC REPORT - FISCAL YEAR 2017

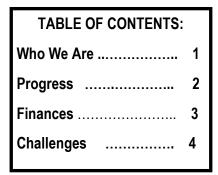
542 N. Marine Corps Dr. Tamuning, Guam 96913, Tel: (671) 646-3131 - www.dpw.guam.gov

GOALS AND OBJECTIVES:

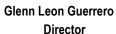
- √ Enforcing building codes
- $\sqrt{}$ Provide safe and efficient transportation
- √ Maintain and repair DPW's school buses, vehicles and equipment
- $\sqrt{}$ Construct, maintain safe and efficient highway system
- √ Manage all Government of Guam capital improvement projects and comply with building codes, territory, and federal safety guidelines
- √ Maintain Governor's Office of Highway Safety
- √ Provide maintenance, repairs, construction services and custodial work
- √ To enhance administrative and program effectiveness and efficiency by formulating and conforming to existing policies, allocating resources and administrating operations and personnel

17
29
2
5
2,434
00











Andrew Leon Guerrero
Deputy Director

MISSION

The Department of Public Works (DPW) is responsible in performing a wide variety of public service activities ensuring compliance to statutes by conducting quality control for construction, infrastructure maintenance road repairs and providing busing transportation to all school students.

ABOUT US

The Department of Public Works (DPW) was established under Public Law 1-88 in 1952 under section 5104. DPW provides five major essential services: Public Safety, Transportation, Highway Maintenance, Government-wide Support, and Capital Improvement Projects. Within DPW there are six divisions: Administrative Services, Building Construction and Facility Maintenance, Bus Operations, Capital Improvement Projects, Highway, and Transportation Maintenance. These divisions assist in providing services to ensure the department's mission is fulfilled to the people of Guam.







DPW ESSENTIAL SERVICES:

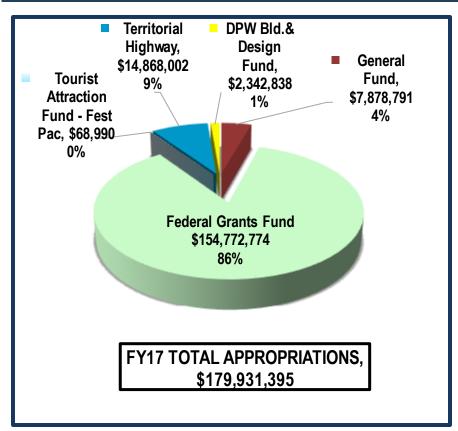


- > Highway Safety
- > Transportation Maintenance
- > Highway Maintenance and Construction
- > Government Wide Support
- > Capital Improvement Projects
- > Bus Operations
- > Building Maintenance
- > Building Safety and Permits



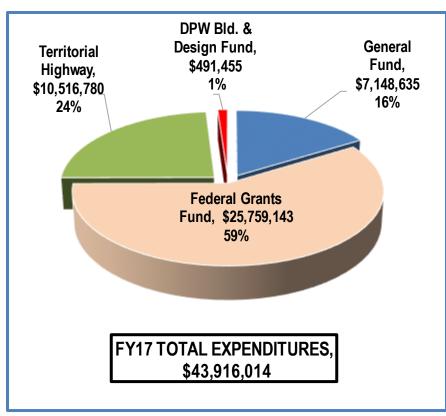
DPW - HOW HAVE WE PRO	GRESSED IN FY	2017
CAPITAL IMPROVEMENTS	FY 2016	FY 2017
Number of highway construction project	ts:	
Number of bridges	2	4
Number of roadways	3	6
Number of ongoing projects	5	7
Number of completed projects	2	4
Number of ongoing projects	7	11
Number of completed projects	7	7
Total building permits issued	1,400	1,296
HIGHWAY MAINTENANCE		
Number of miles resurfaced	1.643	1.766
No. of potholes repaired		
(avg. 1.5'x1.5'x4")	994	725
HIGHWAY SAFETY		
Total crashes	7,559	7,564
Total DUI crashes	55	53
Total traffic fatalities	13	15
Total fatal crashes	12	15
DUI-related fatalities	4	6
Serious Traffic Injuries	863	893
DUI Crash with Injuries	16	33
DUI and Drug-related arrests	169	269
TRANSPORTATION & MAINTENANCE		
Bus: Total student passenger count	26,545	30,982
Bus: Total number of routes	179	179
Bus: Total number of fleet	175	175
Number of bus repairs (estimated)	1,404	1,871
No. of light vehicle repairs (estimated)	35	237
Number of heavy equipment repairs	90	549
(estimated)	90	J49
GOVERNMENT-WIDE SUPPORT		
Total number of work requests	1,255	1,675
Avg. days to complete requests	3	3
Number of plumbing requests	255	377
Number of electrical service requests	248	334
Number of carpentry requests	205	286
Number of air conditioner repairs	403	512

DPW - FY 2017 APPROPRIATIONS



FUNDING SOURCES	2016	2017
General Fund	\$7,286,332	\$7,878,791
Federal Grants Fund	153,682,053	154,772,774
Tourist Attraction Fund (Fest Pac)	605,000	68,990
Territorial Highway	15,569,904	14,868,002
DPW Bld. & Design	1,368,460	2,342,838
TOTAL FUNDING SOURCE:	\$178,511,749	\$179,931,395

DPW - FY 2017 EXPENDITURES



BY FUND TYPE	2016	2017
General Fund	\$6,325,451	\$7,148,635
Federal Grants Fund	27,967,549	25,759,143
Tourist Attraction Fund (Fest Pac)	536,010	0
Territorial Highway	10,896,037	10,516,780
DPW Bld. & Design	448,118	491,455
TOTAL EXPENDITURES:	\$46,173,166	\$43,916,014

BY OBJECT CLASS / ALL FUNDS	FY2017
Payroll	\$15,511,025
Contractual	\$16,327,707
School Leaseback	\$6,730,889
Capital Outlay	\$3,353,973
Utilities	\$579,484
Supplies/Materials/Others	\$1,412,936
TOTAL EXPENDITURES :	\$43,916,014

DPW is included in a Government-wide audit. An independent audit was conducted, resulting in a clean audit opinion. Complete financial information can be found at: http://www.opaguam.org/reports-auditor/financial-audits.



CHALLENGES AND OUTLOOK



We Want To Hear From You! Do you like this report? Do you believe it should include any information? Please let me know by contacting Ms. Arleen U. Pierce, Controller at (671) 646-**3154 or email:**

arleen.pierce@dpw.guam.gov



CHALLENGES

Due to budgetary constraint, we are challenged by the following:

- MS4 (Municipal Separate Storm Sewer System) Requirements
- MSHA (Mine Safety and Health Administration) Requirements
- **Resolving Unpaid Prior Year Obligation**
- **Limited Supplies and Materials**
- **Limited Transportation Fleet**
- **Limited Manpower Resources**





FUTURE

DPW seeks to accomplish:



- » Building Roads
- » Building and Maintaining Bridges, Ponding Basins, and Culverts
- » Building and Maintaining Government Facilities
- » Expanding DPW facilities
- » Maintaining Busses and Other Fleets

